*Arzu ÇIĞ

Orcid No: 0000-0002-2142-5986

*Siirt University, Faculty of Agriculture, Department of Horticulture

arzucig@yahoo.com

DOI

https://doi.org/10.46291/ISPECJASv ol4iss1pp105-112

Geliş Tarihi: 15/03/2020

Kabul Tarihi: 01/05/2020

E-ISSN:2717-7238

ISPEC Journal of Agr. Sciences 2020 : 4(1) Copyright © ISPEC <u>Research Article</u>

www.ispecjournal.com

Tolerance of Daffodil (*Narcissus poeticus* L. c.v. "Ice Folies") to Nickel Contaminated Media

Abstract

The objective of this study was to determine the tolerance of daffodil (Narcissus poeticus L. c.v. "Ice Folies") as a hyperaccumulator plant to nickel contaminated media. This research was carried out in a completely randomized plot experimental design with three replications in green house conditions. Four doses of nickel (control, 25 mg kg⁻¹, 50 mg kg⁻¹, 75 mg kg⁻¹) were applied to each growing media having 500 g soil:sand mixture in 2:1 ratio. The distillate water was used in irrigation and Hoagland solution was applied for fertilization. At the end of the experiment, effects of nickel applications on leaf length, plant length, flower length (P<0.01) and flower diameter, stem diameter (P<0.05) were found significant, except leaf number and leaf length. The lowest first flowering time, full flowering time and first floret withering time were obtained in control and 75 mg kg⁻¹ nickel application. The highest leaf length (341.60 mm), plant length (418.24 mm), flower length (70.74 mm) and stem diameter (7.63 mm) were obtained in 75 mg kg⁻¹ nickel application. The highest flower diameter was found as 78.35 mm in 25 mg kg⁻¹ nickel application. Generally, while the nickel doses increased flowering time, leaf length, plant length, flower length and flower diameter increased.

Keywords

Daffodil, flowering, nickel, tolerance, plant growth



ISPEC Journal of Agr. Sciences 2020 : 4(1) Copyright © ISPEC <u>Research Article</u>

INTRODUCTION

In an environmental research, any metal that causes ecological problem which cannot be biologically degraded should be considered as heavy metal а (Padmavathiamma and Loretta, 2007). Soil pollution caused by metals is different from air or water pollution, because heavy metal persists in soil much longer periods of time than in other compartment of the biosphere (Lasat, 2002). Many researchers reported that the hyper accumulation of heavy metals in some plants has been recorded (Barman et al., 2000). Phytoremediation seems to be cheap and environmentally option for amelioration the hazardous toxic metals (Huang et al., 1997; Wu et al., 2009). According to many researchers (Barman et al., 2001; Espinoza-Quiñones et al., 2005), the hyperaccumulation of heavy metals is depends plant species, soil condition (pH, organic matter content, cation exchange capacity etc.) and types of heavy metal. The metals bioaccumulation potential of various species was investigated by many scientists in different parts of the world. Metal specific some species are not suitable for commercial applications because of their small biomass, small growth habit and require careful management for accumulate multiple metals (Dan et al., 2000). Thus,

using ornamental plants for remediation of contaminated environment has a great importance and realistic purpose. On the other hand the using of ornamental plants by remediation aim have advantage because they can beautify environment at the same time. It is known that some ornamental plants are hyperaccumulator plants and they are used for phytoremediation (Özay and Mammadov, 2013). Heavy metal (Cr, Fe, Ni, Mn, Cu, Pb) contents have been determined in different plant parts such as root and leaf / stem of ornamental plants such as Aptenia cordifolia, Carpobrotus edulis. and Bryophyllum tubiflorum (Köseoğlu, 2007). The highest Ni (6.36 ppm) and Pb (3.76 ppm) contents were determined in leaves of Pyracantha coccinea M. Roem. in a campus landscape by the lake in Van (Turkey) (Gülser et al., 2011). Sönmez and Çığ (2019) reported that Hyacinthus cadmium contents accumulate in more bulbs than leaves. Some plants such as *Thlaspi*, Urtica, Chenopodium, Polygonum sachalase and Alyssum have the ability to accumulate cadmium, copper, lead, nickel and zinc in their bodies, and therefore, cultivation of these plants is considered an indirect method for cleaning contaminated soils (Mulligan et al., 2001).



In this study, tolerance of *Narcissus*, is an ornamental plant belong on Amaryllidaceae family, to nickel contaminated media was investigated and determined its utility for phytoremediation.

MATERIALS and METHODS

This study was carried out is completely randomized plot experimental design with three replications in greenhouse. Each replication was formed with five pots. *Narcissus* "Ice Folies" was used as plant variety. *Narcissus* bulbs were planted each pots including 500 g soil:sand mixture in 2:1 ratio.

Four doses of nickel (0, 25 mg kg⁻¹, 50 mg kg⁻¹ and 75 mg kg⁻¹) were applied each pot. Distile water was used by irrigation aim and ¹/₂ Hoagland nutrient solution (Hoagland and Arnon, 1938) was applied two times by

fertilization aim. The experiment was ended after four months.

Phenological observations were made during experimental period. First flowering time, full flowering time, first flower withering time were determined.

On the other hand, the physical parameters were measured in harvested plants and determined leaf number, leaf length, leaf width, plant length, flower length, flower diameter and stem diameter.

Statistical analyses was done using SPSS package program to show difference among the mean values of measured plant growth criteria from the different treatments.

RESULTS and DISCUSSION

The effects of applications of nickel on plant growth criteria of *Narcissus* were found significant (Table 1).

Applications	First flowering time (days)***	Full flowering time (days)**	First flower withering time (days)**	Leaf number	Leaf length (mm)***	Leaf width (mm)	Plant length (mm) ***	Flower length, (mm)***	Flower diameter (mm)*	Stem diameter (mm)*
Control	62.00 C	68.00 B	70.33 B	5.07 A	306.26 B	11.44	364.82	51.68 C	63.25 B	6.30 B
						AB	В			
25 mg kg ⁻¹	66.33 B	70.33 A	72.33 A	4.92	294.03 C	11.86	313.42	58.54 B	78.35 A	6.42 B
Ni				AB		А	D			
50 mg kg ⁻¹	68.67 A	69.67 A	71.67 A	5.00 A	238.21 D	11.08	329.93	51.27 C	71.60	6.45 B
Ni						В	С		AB	
75 mg kg ⁻¹	61.33 C	67.00 B	69.67 B	4.17 B	341.60 A	11.32	418.24	70.74 A	60.90 B	7.63 A
Ni						AB	А			
	P<0.001	P<0.01	P<0.01	NS	P<0.001	NS	P<0.001	P<0.001	P<0.05	P<0.05

Table 1. The effects of different nickel doses on plant growth criteria of Narcissus

NS: Non significant, *: Means followed by the same letter indicate no statistical difference at 5%, **: Means followed by the same letter indicate no statistical difference at 1%, ***: Means followed by the same letter indicate no statistical difference at 0.1%



ISPEC Journal of Agr. Sciences 2020 : 4(1) Copyright © ISPEC <u>Research Article</u>

Effects of nickel applications on leaf length, plant length, flower length (P<0.01) and flower diameter, stem diameter (P<0.05) were found significant, except leaf number and leaf length. The lowest first flowering time, full flowering time and first floret withering time were obtained in control and 75 mg kg⁻¹ nickel application (Figure 1). The highest leaf length (341.60 mm), plant length (418.24 mm), flower length (70.74 mm) and stem diameter (7.63 mm) were obtained in 75 mg kg⁻¹ nickel application (Figure 2). The highest flower diameter was found as 78.35 mm in 25 mg kg⁻¹ nickel application. Generally, while the nickel doses increased flowering time, leaf length, plant length, flower length and flower diameter increased.

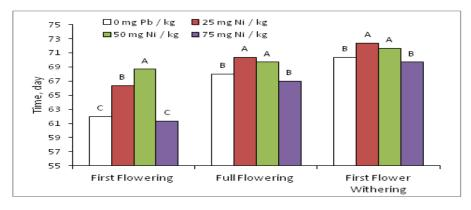
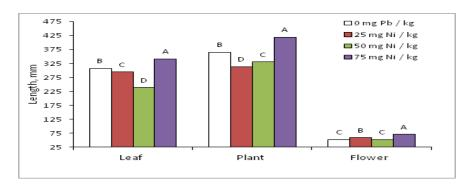
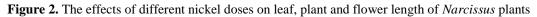


Figure 1. The effects of different nickel doses on first and full flowering time, and first flower withering time of *Narcissus* flowers





Selecting plant species for phytoremediation are one of the important criteria. It was request high growth rate and biomass yield in plants used by remediation aim (US EPA, 2000). Various researchers reported that biomass production is inhibited in *Glycine max* and *Phaseolus vulgaris* (Kaplan et al., 1990), *Vallisneria spiralis* L. (Vajpayee et al., 2001) by



ISPEC Journal of Agr. Sciences 2020 : 4(1) Copyright © ISPEC <u>Research Article</u>

enhanced VOSO₄ and Cr toxicity respectively.

On Helianthus annus, Tagetes erecta and Salvia splendens species, increasing Cd doses (usually except 10 mg Cd dm⁻³) had a negative effect on plant height and flower widths (Bosiacki, 2008). The effect of increasing nickel concentration in the soil on the total plant length of Dahlia (Georgina wild) plant was decreasing compared to the control (Shivhare and 2012). Sharma, According to the researchers, shoots of the Dahlia are more tolerant than roots of Dahlia plant and the biomass and seed germination also affected by the nickel and lead toxicity above the concentration.After normal Salvia splendens plants were watered with increasing doses of nickel contaminated water, the entire vegetative (plant height, number of leaves per plant, leaves dry weight per plant, leaves area, number branches per plant, branches dry weight, root length, and root dry weight) and flowering (number of florets per spike, spike length, and flower dry weight) parameters were decresed (El-Shanhorey and Saker, 2018).

In these studies, although Ni and other heavy metal applications have negative effects on the plant, it can be seen that the following studies have caused an increase in plant growth and flowering parameters.

In the study in which the *Alyssum* plant is a hyperacumulator for Ni, it was determined that some species are hyperacumulator plants (Brooks et al., 1979). Schickler and Caspi (1999) stated that the effect of some metals such as nickel on excessive anti-oxidative processes is rare. However, they also stated that low concentrations are useful for plants and high concentrations are effective.

Althea roseae and Calendula officinalis which are ornamental plants had strong tolerance to Cd contaminated media with high dry biomass production (Liu et al., 2008; Wang, 2005). Althaea rosea was also found tolerate to Pb toxicity with grew well (Wang, 2005). According to Özay and Mammadov (2013), although some heavy metals such as Copper (Cu), zinc (Zn), iron (Fe), manganese (Mn), molybdenum (Mo), nickel (Ni) and cobalt (Co) are necessary for plant's growth (Niess, 1999). micronutrients or not, the concentration of heavy metals in the atmosphere, water and soil above a certain level causes serious problems for all living things (Benavides, 2005). When the effect of increasing nickel doses on the life of the flowers of *Dianthus* caryophyllus L. flowers was found to have



a positive effect (Jamali and Rahemi, 2011). Kocuria rhizophila bacteria and citric acid applications had an important effect on plant growth, biomass production, chlorophyll content and Ni heavy metal Consolida intake of ambigua and Calendula officinalis L. It has been revealed that both ornamental plants can be used to reduce soil pollution in plant breeding (Anum et al., 2019).

As seen from previous studies, Ni doses had a decreasing or increasing effect on plant growth and flowering parameters by species. Acceptable Ni concentrations varying according to the type of plant emerged. In this context, the negative effects of Ni applications on the parameters examined in the daffodil plant were not found in our study.

In this study, *Narcissus* "Ice Folies" showed tolerance to nickel toxicity and grew well without toxicity symptoms. As a result, daffodil is promising to be used for phytoremediation.

REFERENCES

Anum, S., Khan,S.M., Chaudhary, H.J.,
Ahmad, Z., Afza, R. 2019.
Phytoremediation of nickel polluted ecosystemthrough selected ornamental plant species in the presence of

bacteriumKocuriarhizophila.Bioremediation Journal, 23 (3): 215-226.

- Barman, S.C., Kisku, G.C., Salve, P.R., Misra, D., Sahu, R.K., Ramteke, P.W., Bhargava, S.K. 2001. Assessment of industrial effluent and its impact on soil and plants. Journal of Environmental Biology, 22 (4): 251-256.
- Barman, S.C., Sahu,, R.K., Bhargava, S.K., Chaterjee C. 2000. Distribution of heavy metals in wheat, mustard, and weed grown in field irrigated with industrial effluents. Bulletin of Environmental Contamination and Toxicology 64: 489-496.
- Benavides, M.P., Gallego, S.M., Tomaro M.L. 2005. Cadmium toxicity in plants, Brazilian Journal of Plant Physiology, 17: 21-34.
- Bosiacki, M. 2008. Accumulation of cadmium in selected species of ornamental plants. Acta Sci. Pol., Hortorum Cultus 7 (2): 21-31
- Brooks, R.R., Morrison, R.S., Reeves, R.D., Dudley, T.R., Akman, Y. 1979. Hyperaccumulation of nickel by Alyssum Linneus (Cruciferae). Proceedings of the Royal Society of London. Series B, Containing papers of a Biological character. Royal Society (Great Britain) 203 (1153) :387-403.



Dan, T.V., Raj, S.K., Saxena, P.K., 2000.
Metal tolerance of scented *Geranium* (*Pelargonium* sp. 'Frensham'): Effects of cadmium and nickel on chlorophyll fluorescence kinetics. International Journal of Phytoremediation, 2:1, 91-104.

- El-Shanhorey, N.A., Saker, G.A. 2018. Effect of nickel in the irrigation water and foliar applied malic acid on vegetative growth, flowering and chemical composition of Salvia splendens plant. Alex. J. Agric. Sci., 63 (6): 327-337.
- Espinoza-Quiñones, F.R., Zacarkim, C.E.,
 Palácio, S.M., Obregón, C.L., Zenatti,
 D.C., Galante, R.M., Rossi, N., Rossi,
 F.L., Pereira, I.R., Welter, R.A.,
 Rizzutto, M.D. 2005. Removal of heavy
 metal from polluted river water using
 aquatic macrophytes *Salvinia*sp. Brazilian Journal of Physics, 35 (3):
 744-746.
- Gülser, F., Çığ, A., Sönmez, F. 2011. The Determination of Phytoremediation Levels of Ornamental Plants Used in Landscape. J. Int. Environmentel Application and Science. 6 (5): 661-667.
- Hoagland, D.R., Arnon, D.I. 1938. The water culture method for growing plants without soil. Circular. California

Agricultural Experiment Station, 347-461.

- Huang, J.W., Chen, J., Berti, W.R.,
 Cunningham, S.D., 1997.
 Phytoremediation of lead contaminated soil: Role of synthetic chelates in lead phytoextraction. Environmental Science and Technology, 31 (3): 800–805.
- Jamali, B., Rahemi, M., 2011. Carnation flowers senescence as influenced by nickel, cobalt and silicon. J. Biol. Environ. Sci., 5 (15): 147-152.
- Kaplan, D.I., Adriano, D.C., Carlson, C.L., Sajwan, K.S., 1990. Vanadium: Toxicity and accumulation by beans. Water, Air, and Soil Pollution, 49: 81–91.
- Köseoglu, C. 2007. Herbal Treatment For
 The İmprovement of Waste Sludge
 (Phytoremediation) Exploration
 Possibilities (in Turkish). Master Thesis,
 Çukurova University, Institute of
 Science, Environmental Engineering
 Department, Adana.
- Lasat, M.M. 2002. Phytoextraction of toxic metals – A review of biological mechanisms. Journal of Environmental Quality, 31 (1): 109–120.
- Liu, J.N., Zhou, Q.X., Sun, T., Ma,
 L.Q., Wang, S. 2008. Growth responses of three ornamental plants to Cd and Cd–
 Pb stress and their metal accumulation



characteristics. Journal of Hazardous Materials, 151: 261–267.

- Mulligan, C.N., Yong, R.N., Gibbs, B.F.
 2001. Remediation technologies for metal contaminated soils and groundwater: An evaluation.
 Engineering Geology, 60 (1-4): 193-207.
- Niess, D.H. 1999. Microbial heavy-metal resistance. Applied Microbiology and Biotechnology, 51: 730-750.
- Özay, C., Mammadov, R. 2013. Ağır Metaller ve Süs Bitkilerinin Fitoremediasyonda Kullanılabilirliği, BAÜ Fen Bil. Enst. Dergisi, 15 (1): 67-76.
- Padmavathiamma, P.K., Loretta, Y.L. 2007.Phytoremediation Technology: Hyper-Accumulation Metals in Plants. Water, Air, and Soil Pollution. 184. 105-126.
- Schickler, H., Caspi, H. 1999. Response of antioxidative enzymes to nickel and cadmium stress in hyperaccumulator plants of the genus Alyssum. Physiol Plant 105: 39-44
- Shivhare, L., Sharma, S. 2012. Effect of toxic heavy metal contaminated soil on an ornamental plant Georgina wild (Dahlia). Journal of Environmental & Analytical Toxicology, 2 (7): 156.
- Sönmez, F., Çığ, A. 2019. Effects of increased vermicompost and nitrogen-

phosphorus (NP) applications on the Co, Ni, Cd, and Mo contents of hyacinth (*Hyacinthus orientalis* L. "Purple Star"). International Journal of Agriculture and Wildlife Science (IJAWS), 5 (2): 362-371.

- US EPA, 2000. United States Environmental Protection Agency.
- Vajpayee, P., Rai, U.N., Ali, M.B., Tripathi,
 R.D., Yadav, V., Sinha, S., Singh, S.N.
 2001. Chromium-induced physiologic changes in *Vallisneria spiralis* L. and its role in phytoremediation of tannery effluent. Bull. Environ. Contam. Toxicol. 67 (2): 246–256.
- Wang, X.F. 2005. Resource potential analysis of ornamentals applied in contaminated soil remediation, A dissertation in Graduate School of Chinese Academy of Sciences, Beijing
- Wu, H., Tang, S., Zhang, X., Guo, J., Song, Z., Tian, S., Smith, D.L. 2009.
 Using elevated CO₂ to increase the biomass of a *Sorghum vulgare×Sorghum vulgare* var. *Sudanense* hybrid and *Trifolium pratense* L. and to trigger hyperaccumulation of cesium. Journal of Hazardous Materials. 17 (2-3): 861-870.